1P

Arktite heavy duty circuit breaking plugs and receptacles

Industrial heavy duty Non-hazardous areas

Applications:

Arktite® circuit breaking plugs and receptacles are used:

- To supply power to portable electrically operated devices such as motor generator sets, compressors, heating and cooling units, welders, conveyors, lighting systems and similar equipment
- Where temporary power is needed, such as at trailers, building units, heavy machinery and similar equipment
- Wherever electrical loads must be quickly disconnected from power source
- In a typical installation, where a large machine utilizes a number of electrical motor drives and for ease of adjustment, removal, maintenance and replacement, each motor is connected by portable cord and Arktite receptacles rather than permanently wired
- In areas where dust, dirt, moisture and corrosion are a problem
- Indoors and outdoors in non-hazardous areas of chemical plants, process industry facilities, meat packing plants, manufacturing plants and similar industrial locations

Features:

- Circuit breaking plugs through 100 ampere rating may be disconnected under load; 150-400 ampere units are for service disconnect use only
- Receptacles accept only plugs of the same amperage rating, style and number of poles, making it impossible to mismate, and provides for positive polarization
- Extra wide electrical spacing allows for maximum safety
- Insulator materials are the result of intensive testing; selection has been made based on highest dielectric strength, maximum mechanical and impact resistance, lowest moisture absorption and highest arc tracking resistance
- A variety of installations is possible due to the availability of several types of back hoves
- Designed to withstand rough usage and the effects of adverse environments
- Reversible interiors 30, 60 and 100 ampere (except 30 and 60 ampere, 5-pole); Arktite plug and receptacle interiors are interchangeable using a screwdriver, making it possible to feed a normally de-energized receptacle from an energized plug with usual Arktite safety; no energized contacts are exposed

Certifications and compliances:

• UL standards: 1203**A**, 1682, 1686

• CSA standard: C22.2 No. 182.1

• CE (LVD) 2006/95/EEC®

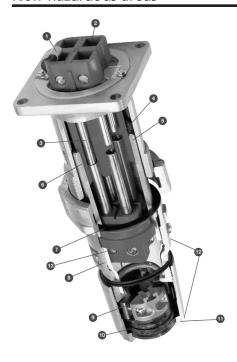


APJ and NPJ plugs only.

BExcludes 200A and 400A APR connectors.

Arktite heavy duty circuit breaking plugs and receptacles

Industrial heavy duty Non-hazardous areas



Split pin contact design:

- Provides nearly 360° of contact at every insertion, ensuring protection against heat rise and eliminating arcing on critical surfaces
- Continuous contact over length and circumference of mated pins provides superior safety and long-term performance
- Self-wiping at every insertion to prevent environmental contamination build-up

The additional features below are called out in the illustration on this page:

- The ground contact is bonded to the receptacle housing (Style 2).
- Unimpeded, easy access phase and ground terminals make wire termination quick and
- Grounding contacts that make first and break last in the unlikely event of keyway
- An arc formed when the plug is being removed is instantly snuffed in the deep confined insulated arcing chamber.
- A detent spring forms a parallel grounding path through the metallic plug sleeve and receptacle housing and is the first contact to make and the last to break.
- The plug sleeve is keyed to the receptacle to prevent mispolarization.

- The gasketing system provides unsurpassed watertight integrity (NEMA 4).
- 8 All aluminum Uni-Shell™ construction provides superior strength in abusive environments.
- 9 The Tri-Lock™ cable grip has three-piece design that equally distributes gripping power around perimeter of cable. Cord jacket does not get pinched, eliminating potential for damage to both internal conductors and external cable jacket. Cable grip is located inside plug housing, eliminating corrosion of vital hardware and making plug maintenance easy.
- The unique Sure-Seal™ cable gland has two gasket sizes which fit entire range of cable diameters, reducing risk of improper assembly. The gasket ratchets into the Tri-Lock cable grip to prevent plug from turning or loosening in high vibration areas.
- Wrenching surfaces make Arktite plugs quick and easy to assemble.
- Smooth and contoured design of plug housing eliminates occurrence of cable grip snagging or breaking off. Tri-Lock screws are captive so cable grip cannot come apart during assembly. Prevents critical screws from getting lost during installation.
- Plastic sleeve between insulator body and housing minimizes possibility of electrical shock in event of ground failure. Increases creepage and clearance protection.

Arktite advantage features:

Internal plug safety insulator

- · Plastic barrier between insulator body and metal housing minimizes risk of energizing handle body due to stray conductor strands
- Increases creepage and clearance protection

CE marked

· Offers a borderless solution with no additional inspection or documentation required for approval

Lockout plug

- · Allows users to comply with OSHA lockout/ tagout requirements
- · Ensures plug cannot be inserted into receptacle when maintenance is being performed downstream of power supply

Tri-Lock cable grip

- Three-piece design equally distributes grip around perimeter of cable
- · Cable jacket does not get pinched, eliminating potential for damage to internal conductors
- · Captive screws allow maximum extension of cord grip without risk of loose components

Sure-Seal cable gland

- · Two gasket sizes fit entire cable range, reducing risk of improper assembly
- · Gasket ratches into Tri-Lock cable grip to provide environmental protection in high vibration areas













on critical components and extends product life Insulator assemblies

snagging or breaking off

Plug housing

· Unimpeded, easy access phase and ground terminals make wire termination quick and easy

· Smooth design eliminates occurrence of cable grip

· Houses Tri-Lock cable grip to eliminate corrosion of

vital hardware and increase ease of maintenance Combination drive stainless steel hardware

Increases ease of installation by allowing for more

Stainless steel external hardware eliminates corrosion

than one option for installation tools

• Lug screws secured with tape to prevent them from vibrating loose and falling out during shipping

Combination slot and hex mechanical lugs@

- Increases ease of installation by allowing for more than one option for installation tools
- · Hex head allows for easy achievement of specified torque value

Receptacle cover

- Automatic weatherproof seal every time plug is
- Field replaceable design allows for new cover to be threaded on quickly and easily
- ©60, 100 and 150A offering.













Arktite heavy duty circuit breaking plugs and receptacles

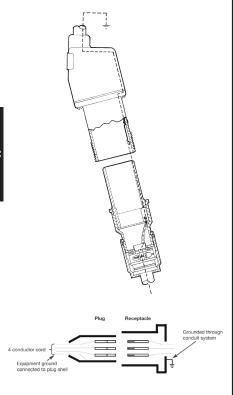
Industrial heavy duty Non-hazardous areas

Grounding - Style 1 vs. Style 2:

Eaton's Crouse-Hinds series Arktite devices utilize two methods, or styles, for completing the grounding circuit in plugs and receptacles. NEC reference 250.138 (A) and (B).

Style 1 - metallic

A Style 1 plug is one in which the grounding conductor in the flexible cable is bonded to the plug sleeve by a pressure connector. A Style 1 receptacle is one which is grounded by virtue of the fact that it is an integral part of a grounded conduit system. On insertion, the plug sleeve makes contact with detent springs of the grounded receptacle housing before line and load poles engage, and on withdrawal, remains in contact until after line and load poles disengage. Therefore, exposed metal parts of the portable equipment or plug are suitably grounded.

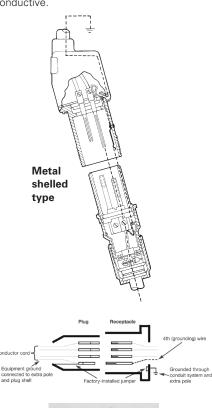




Style 1 ground conductor attaches to shell

Style 2 – metallic

A Style 2 metallic housing plug is one in which the grounding conductor in the flexible cable is bonded to the extra (grounding) pole and metal plug sleeve by a pressure connector. A Style 2 metallic housing receptacle is one in which the extra (grounding) pole is electrically connected to the equipment grounding conductor and the metal receptacle housing which itself is grounded by virtue of the fact that it is an integral part of a grounded conduit system. In Style 2 non-metallic housing plugs and receptacles, the extra pole is used for grounding since the housings are non-conductive.

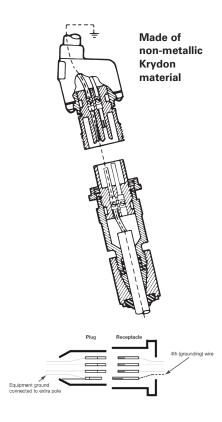




Style 2 ground conductor attaches to contact, which is bonded to shell

Style 2 - non-metallic

In a Style 2 receptacle, the grounding connection is made before line and load poles engage, and is broken after the line load poles disengage. Furthermore, upon insertion, the plug sleeve of metal shelled units makes contact with detent springs of the grounded receptacle housing before line and load poles engage, and on withdrawal, remains in contact until after line and load poles disengage. Therefore, exposed metal parts of the portable equipment or plug are suitably grounded.



Arktite heavy duty circuit breaking plugs and receptacles

Industrial heavy duty Non-hazardous areas

Standard materials:

- Metallic receptacle housings, plug and cord connector bodies – high impact strength copper-free aluminum
- Non-metallic receptacles, plugs and cord connectors – Krydon fiberglass-reinforced polyester
- Back boxes (20, 30, 60, 100, 150, 200 amperes) – cast aluminum; 400 amperes – Feraloy iron alloy
- Insulation (metallic products) (2-, 3-, 4-pole) 30, 60, 100, 200, 400 amperes – fiberglass-reinforced polyester; 20, 30 amperes (5-pole) – melamine
- Contacts: pressure, solder, binding screw

 brass; crimp/solder 20, 30, 60, 100

 amperes leaded red brass; crimp/solder 150, 200, 400 amperes telurium copper

Standard finishes:


- Feraloy electrogalvanized and aluminum acrylic paint
- Aluminum natural
- Krydon fiberglass-reinforced polyester gray
- Fiberglass-reinforced polyester insulation (red)
- Melamine natural (brown)
- Brass natural
- Leaded red brass electro-tin-plate

Options:

For use where two or more receptacles of the same ampere rating, style and number of poles are to be installed in the same area for use on different voltages and/or frequencies

Prevents insertion of a plug in a receptacle with different electrical rating

Available on 20A-400A units



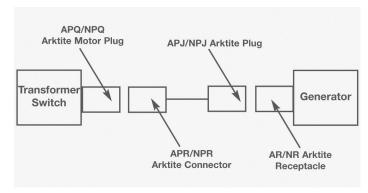
Arktite receptacles have a cast raised rib located inside the receptacle sleeve. The location of the rib is in a specific relationship to the receptacle insulator that houses the contacts.



The mating plug has a cast groove located on the outside of the plug sleeve. This groove lines up with the raised rib.

Accessories:

- Accessories include a variety of angle adapters, panel adapters and back boxes for Arktite receptacles (see pages 697-700)
- Included throughout Section 1P are wire mesh cable grips and protective caps for Arktite plugs



Typical installation

150A, 200A and 400A rated units are for service disconnect use only



Non-hazardous areas

Horsepower ratings: Locked rotor interrupting

	Motor horsepower 6				
Amperage plug and receptacle	120V	240V	480V	600V	
Single-phase	electrical sys	tem			
30	2	3	7.5	10	
60	5	10	25	20	
100	10	20			
200	15	40			
Three-phase	electrical syst	tem			
30	3	5	10	10	
60	10	20	40	50	
100	15	30	40	25	
200	00	00	٥٢	15	

Arktite heavy duty circuit breaking.

Maximum horsepower for plug and receptacle combinations by input voltageo:

The following values are typical horsepower ratings based on NEC Article 430 tables. HP ratings are based on the largest conductor size for each plug and receptacle combination per the wire size table

	Motor horsepower♥				
Amperage plug and receptacle	240V	480V	600V		
30	15	30	40		
60	20	40	50		
100	30	60	75		
150	40	75	100		
200	60	125	150		

Wire sizes:

The table below lists the diameter of the wire recess in Arktite plug and receptacle contacts so that maximum size of bare conductor can be figured. Range of wire sizes shown in table is intended only as a guide. Depending on type of wire used (building wire, flexible or extra flexible cable) and its construction (number and size of strands), bare copper diameters vary widely.

Diameter of wire recess in plug and receptacle contacts:

			wire size		
Amperage	Contact type	Diameter of recess	Building	Extra flex	
20	Binding screw	N/A	#14 - #12	#14 - #12	
30 (2-, 3-, 4-pole)	Pressure	0.281	#10 - #6	#10 - #8	
30 (2-, 3-, 4-pole)	Crimp/solder	0.180	#10 - #8 •	#10 - #8	
30 (5-pole)	Solder	0.188	#12 - #6	#12- #8	
60 (2-, 3-, 4-, 5-pole)	Pressure	0.312	#6 - #4	#8 - #4	
60 (3-, 4-pole)	Crimp/solder	0.277	#6 - #4•	#8 - #4	
100 (2-, 3-, 4-pole)	Pressure	0.390	#4 - #1	#4 - #2	
100 (3-, 4-pole)	Crimp/solder	0.390	#2 - #1 ①	#2 - #2	
150 (4-pole)	Pressure	0.390	#2 - 2/0	#2 - 1/0	
200 (3-, 4-pole)	Pressure	0.687	2/0 - 4/0	2/0 - 3/0	
200 (Std. 3-, 4-pole)	Crimp/solder	0.560	#1 - 4/0	#1 - 3/0	
200 (Lg. 3-, 4-pole)	Crimp/solder	0.750	4/0 - 250MCM	3/0 - 250MCM	
400 (Std. 3-, 4-pole)	Crimp/solder	0.840	250 - 500MCM	250 - 400MCM	
400 (Lg. 3-, 4-pole)	Crimp/solder	1.250	500 - 1000MCM	400 - 750MCM	

■150A, 200A and 400A rated units are for service disconnect use only.

Horsepower ratings are based on Eaton's Crouse-Hinds Division testing in which locked rotor currents were interrupted by withdrawing the plug from the receptacle. It is highly recommended, however, that such use be limited to emergency conditions only, and that a horsepower rated switch be used for motor disconnect

This guide is for reference only. Consult your local electrical codes before installation.

• Eaton's Crouse-Hinds Division does not recommend our plug and receptacle be used for disconnect under load.

Do not use wire size smaller than minimum size recommended.

OSmaller sizes may be used with well reducers - information available upon request.



Arktite heavy duty circuit breaking receptacle assemblies and housings

30A, 600 VAC/250 VDC, 50@-400 Hz

Ordering information:







Receptacle assembly

Receptacle

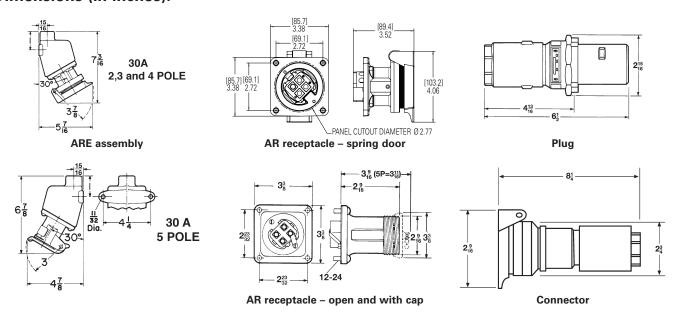
Mating plug

Mating connector

With ARE back boxes		Receptacle housings only		Mating APJ plugs		Mating APR connectors		
Description	Hub size	Cat. # Spring door	Cat. # Spring door	Cat. # Threaded cap only	Cat. #	Cable dia.	Cat. #	Cable dia.
Style 1								
2-wire,	1/2"	ARE3211	AR321	AR327	APJ3275	0.39 - 0.875"	APR3255	0.39 - 0.875"
2-pole 3-wire,	3/4"	ARE3212 ARE3312						0.00 0.070
3-wire, 3-pole	1"	ARE3313	AR331	AR337	APJ3375	0.39 - 0.875"	APR3355	0.39 - 0.875"
4-wire,	3/4"	ARE3412	AR341	AR347	APJ3475	0.39 - 0.875"	APR3455	0.87 - 1.20"
4-pole	1"	ARE3413	Allori	Alloti	A1 004/0	0.00 - 0.070	AFTIS433	0.07 - 1.20
5-wire, 5-pole	1"	ARE3513	AR351		APJ3573	0.500 - 0.875"	APR3553	0.500 - 0.875"
Style 2					1		1	
2-wire,	3/4"	ARE3322	AR332	AR338	APJ3385	0.39 - 0.875"	APR3365	0.39 - 0.875"
3-pole 3-wire,	3/4"	ARE3323						
3-wire, 4-pole	1"	ARE3422 ARE3423	AR342	AR348	APJ3485	0.39 - 0.875"	APR3465	0.39 - 0.875"
4-wire,	1"		ADOSO		APJ3583	0.500 - 0.875"	APR3563	0.500 - 0.875"
5-nole	I	ARE3523	AR352		APJ3585	0.875 - 1.375"	APR3565	0.875 - 1.375'

For applicable 30A back boxes, see page 697.

Dimensions (in inches):



• For use on systems less than 60 Hz, the receptacles, plugs and connectors are for disconnect use only.



7

Arktite heavy duty circuit breaking receptacle assemblies and housings

30A, 600 VAC/250 VDC, 50@-400 Hz

CPK plug closure caps

Applications:

CPK caps for Arktite plugs are used:

- Where portable equipment is on a standby basis and plugs are not in use
- To effectively protect insulation and contacts from excessive moisture, dirt, dust and corrosion
- With 30, 60, 100, 150 and 200 ampere plugs with fastening ring and standard 200 ampere plugs for the clamp door housing



Ordering information:

Configuration	Cat. #
2P, 3P, 4P	CPK13
5P	CPK32

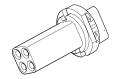
Standard material:

• Copper-free aluminum

Standard finish:

Natural

Replacement parts:









Configuration	Cat. # Receptacle interior	Cat. # Plug interior	Cat. # Spring door	Cat. # Screw cap	
2W, 2P	ATP275	ATP270	'		
2W, 3P	ATP278	ATP273			
3W, 3P	ATP276	ATP271	QE50	QE13	
3W, 4P	ATP279	ATP274			
4W, 4P	ATP277	ATP272			
4W, 5P	ATP125	ATP109	DI/A	BI/A	
5W 5P	ATP94	ATP73	N/A	N/A	

Replacement pin and sleeve contacts:

Description	Cat. # Receptacle	Cat. # Plug
Available as a kit only; 5 phase contacts and 1 ground contact included	AR30CONKIT	AP30CONKIT

6 For use on systems less than 60 Hz, the receptacles, plugs and connectors are for disconnect use only.

